

Product description

Push Pull Male cable connector, Contacts: 12, 4.0-8.0 mm, shieldable, solder, IP67

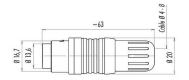
Area Part no. Push-Pull IP67 99 4833 00 12

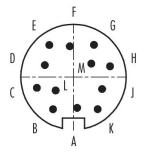
Illustration

Scale drawing

Contact arrangement (Plug-in side)







You can find the assembly instructions on the next page.

Technical data

General features

Part no.	99 4833 00 12
Connector design	Male cable connector
Version	Connector pin straight
Connector locking system	Push-Pull
Termination	solder
Degree of protection	IP67
Cross-sectional area	max. 0.25 mm² / AWG 24
Cable outlet	4.0-8.0 mm
Temperature range from/to	-40 °C / 85 °C
Mechanical operation	> 1000 Mating cycles
Weight (g)	23.75
Customs tariff number	85369010
Country of Origin	DE

Electrical parameters

Rated voltage	60 V
Rated impulse voltage	500 V
Rated current	3,0 A
Insulation resistance	≥ 10 ¹⁰ Ω
Pollution degree	1
Overvoltage category	1
Insulating material group	III
EMC compliance	shieldable
Shield connection	Shield clamping



Product description

Push Pull Male cable connector, Contacts: 12, 4.0-8.0 mm, shieldable, solder, IP67

Area Part no. Push-Pull IP67 99 4833 00 12

Material

Housing material	PA GF 25
Contact body material	PBT (UL94 V-0)
Contact material	CuZn (brass)
Contact plating	Au (gold)
REACH SVHC	CAS 7439-92-1 (Lead)
SCIP number	25bc2102-1d7a-4ee7-9928-bb94d6892a61

Classifications

eCl@ss 11.1 ETIM 9.0 27-44-01-02 EC002635

Declarations of conformity

Low Voltage Directive

2014/35/EU (EN 60204-1:2018;EN 60529:1991)



Product description

Push Pull Male cable connector, Contacts: 12, 4.0-8.0 mm, shieldable, solder, IP67

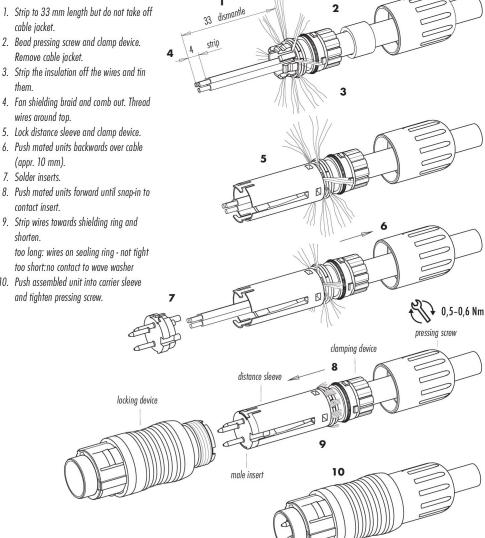
1

Area Part no.

Push-Pull IP67 99 4833 00 12

Assembly instructions

- 1. Strip to 33 mm length but do not take off cable jacket.
- Remove cable jacket.
- 3. Strip the insulation off the wires and tin them.
- 4. Fan shielding braid and comb out. Thread wires around top.
- 5. Lock distance sleeve and clamp device.
- 6. Push mated units backwards over cable (appr. 10 mm).
- 7. Solder inserts.
- 8. Push mated units forward until snap-in to contact insert.
- 9. Strip wires towards shielding ring and shorten.
- too short:no contact to wave washer
- 10. Push assembled unit into carrier sleeve and tighten pressing screw.





Product description

Push Pull Male cable connector, Contacts: 12, 4.0-8.0 mm, shieldable, solder, IP67

Area Part no. Push-Pull IP67 99 4833 00 12

Security notices

The connector must not be plugged or unplugged under load. Non-observance and improper use can result in personal injury.

The connectors have been developed for applications in plant engineering, control and electrical equipment construction. The user is responsible for checking whether the connectors can also be used in other areas of application.

To protect against unintentional opening of the connector, the thread between the housing and the connector head must be secured with a suitable cyanoacrylate adhesive when used in circuits with voltages dangerous to the touch. This does not apply to connectors used in SELV and PELV circuits according to IEC 61140 (EN 61140, VDE 0140-1).

Connectors which are used in circuits with voltages dangerous to the touch may only be installed and used by, or under the supervision of, persons with electrical engineering training, taking into account the applicable regulations and standards.

The user must take suitable safety precautions to ensure that the connector cannot be accidentally disconnected.

Plug connectors with enclosure protection IP67 and IP68 are not suitable for use under water. When used outdoors, the plug connectors must be protected separately against corrosion. For further information on the IP protection classes, please refer to the "Technical Information" download centre.

The plug connector is not suitable for mains voltages Please observe the pollution degree and the overvoltage category. For further information, please refer to the download center "Technical Information".